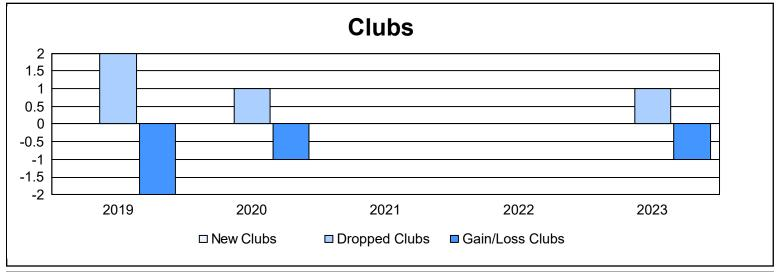
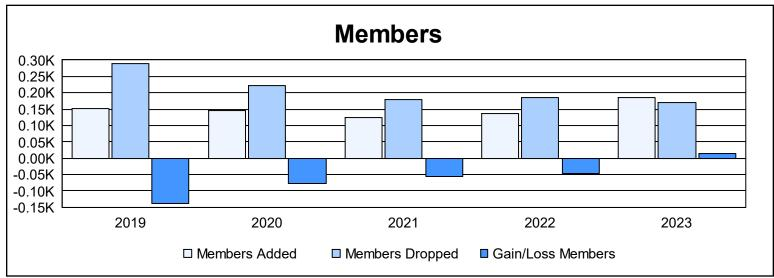
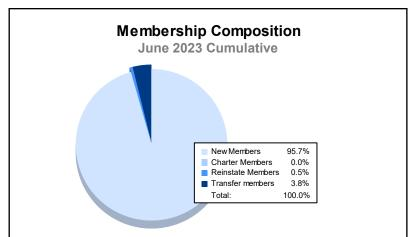
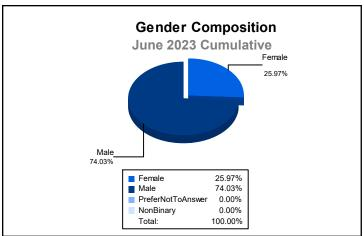
District 108TB As of June 2023 Cumulative

Year	New Clubs	Dropped Clubs	Gain/ Loss Clubs	New Members	Charter Members	Reinstate Members	Transfer Members	Total Member Added	Total Members Dropped	Gain/ Loss Members
2018-2019	0	2	-2	119	0	2	30	151	288	-137
2019-2020	0	1	-1	111	2	4	28	145	221	-76
2020-2021	0	0	0	111	0	9	4	124	179	-55
2021-2022	0	0	0	129	0	4	4	137	185	-48
2022-2023	0	1	-1	177	0	1	7	185	171	14
Average	0	1	-1	129	0	4	15	148	209	-60









MBR0065 Page 2 of 2 10/6/2023 2:52:14PM